



THE UNIVERSITY of EDINBURGH Royal (Dick) School of Veterinary Studies

Assessing the genetic contribution to behaviour: What we can learn from man's best friend

Juliane Friedrich

Pam Wiener

Marie Haskell





Domestication of the dog: a "long-term selection experiment"

 Belyaev's "Farm fox experiment": selection for tameness in Silver foxes resulted in significant behavioural and morphological changes



(Trut, 1999)

- Domestication of dogs 14,000 years ago → start point for intense selection on different traits, e.g. behaviour
- Dog = interesting resource on the genetic architecture of behaviour variation





The dog as powerful animal model for genetic analyses



- Structure of canid genome: higher LD compared to humans
- Intense artificial selection generated diverse phenotypes (including behaviour)
- Informative pedigrees
- Resemblance of many diseases between dogs and humans
- Shared coexistence with humans (e.g. environment, diet, stressors)









Identify genetic variation associated with behavioural characteristics

Identify signatures of selection for behaviour by artificial selection (recent)



Can dogs provide general insights into behaviour?

What is the role of selection for behaviour diversification?





Association study: DATA & METHODS

- Phenotype data:
 - C-BARQ (Canine Behavioral Assessment & Research Questionnaire)
 - 13 behaviour characteristics, e.g. on aggression, fearfulness, trainability, playfulness

German Shepherd dogs (GSDs):



- Pet, show & working dogs
- Random sample of the UK GSD population



- Pet, show & working dogs
- Selected for behaviour (test of the Swedish Armed Forces)











Association study: DATA & METHODS



- Genotype data:
 - 741 GSDs genotyped with Illumina Canine HD Beadchip (173,662 SNPs) →
 78,088 SNPs after QC

- Statistical analyses:
 - Heritability (h²) estimates (pedigree & genomic information)
 - Genome-wide association study (GWAS) & Regional-heritability mapping (RHM)





Association study: RESULTS

Behaviour trait	h ²	
	Pedigree-based	Genome-based
Stranger-directed aggression		
Dog-directed aggression		
Stranger-directed fear	0.04 ± 0.05	0.04 ± 0.05
Human-directed playfulness	0.23 ± 0.08	0.17 ± 0.07
Excitability	0.05 ± 0.05	0.06 ± 0.05
Separation anxiety		
Lack of obedience		
Stranger-directed interest	0.10 ± 0.06	0.01 ± 0.05
Attachment/ Attention seeking		0.02 ± 0.05
Chasing	0.09 ± 0.06	0.13 ± 0.06
Non-social fear	0.12 ± 0.06	0.16 ± 0.06
Dog-directed fear	0.01 ± 0.04	
Touch sensitivity	0.02 ± 0.04	



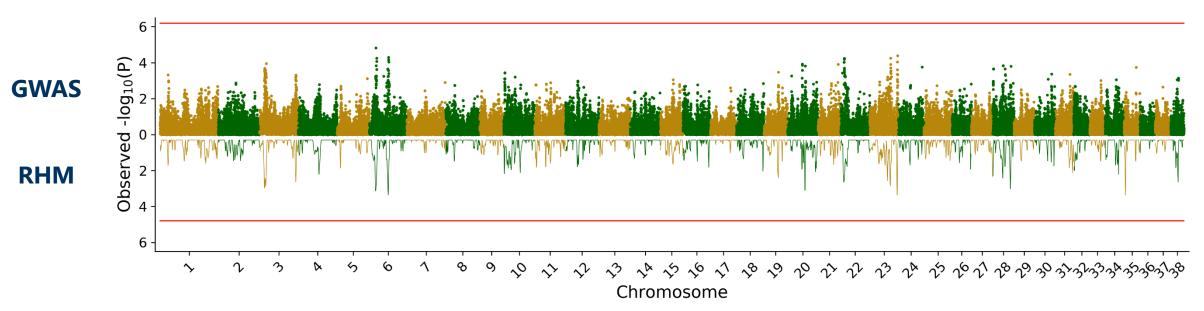




Association study: RESULTS











Association study: RESULTS



GO analysis of the top 0.5% significance SNPs for <u>Human-directed playfulness</u> (n= 394; 202 genes)



Heterotrimeric G-protein signaling pathway-Gi alpha and Gs 0.01 alpha mediated pathway

Metabotropic glutamate receptor group III pathway0.02Heterotrimeric G-protein signaling pathway-Gq alpha and Go 0.02alpha mediated pathway

PDGF signaling pathway

Axon guidance mediated by Slit/Robo

0.03

0.01

P-value





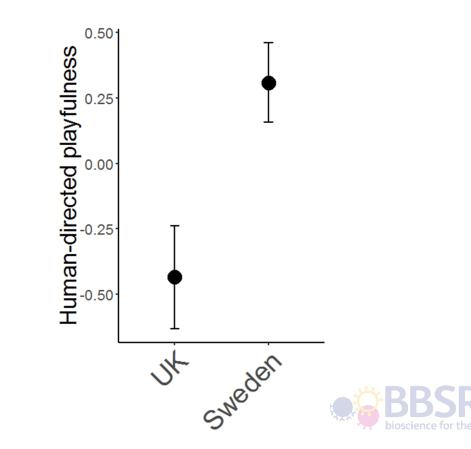


Progressing from genetic associations to signatures of selection for behaviour



- Human-directed playfulness as promising trait:
 - moderate h²
 - significant SNPs

Human-directed playfulness differs between populations:





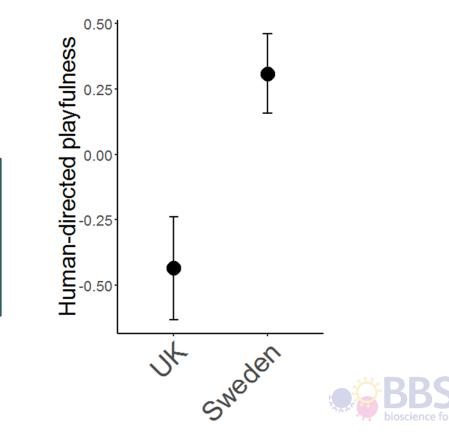
Progressing from genetic associations to signatures of selection for behaviour



- Human-directed playfulness as promising trait:
 - moderate h²
 - significant SNPs

Human-directed playfulness differs between populations:

Dissecting genetic architecture of behaviour using selection signals





Selection signatures: DATA & METHODS





Selected for behaviour (test of the Swedish Armed Forces)

- Analyses:
 - Genomic population structure (PCA, ADMIXTURE)
 - Within populations: integrated Haplotype score (iHS)
 - Between populations: Difference between ROH (|H-score|), F_{ST}, XP-EHH

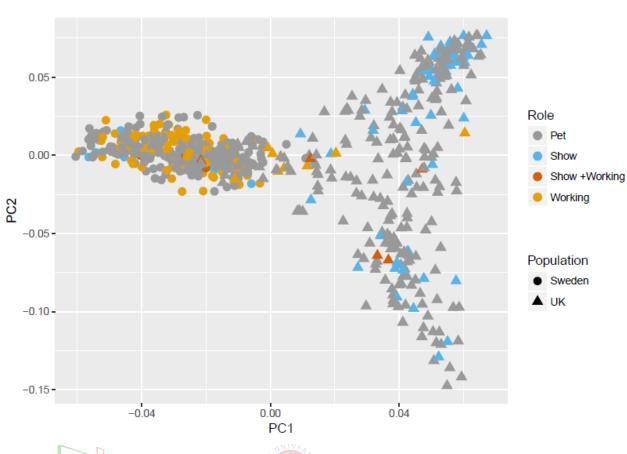


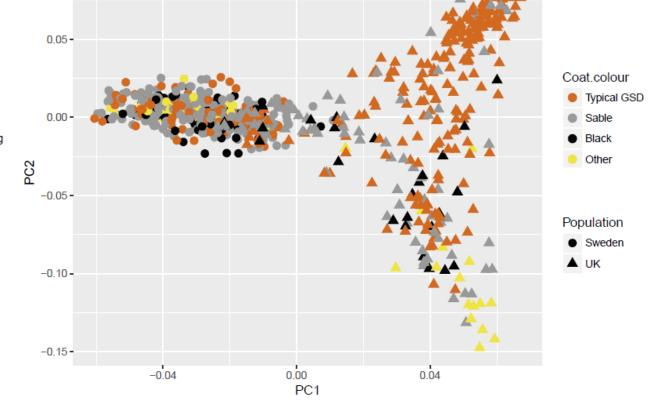


Royal (Dick) School of

Genomic population structure



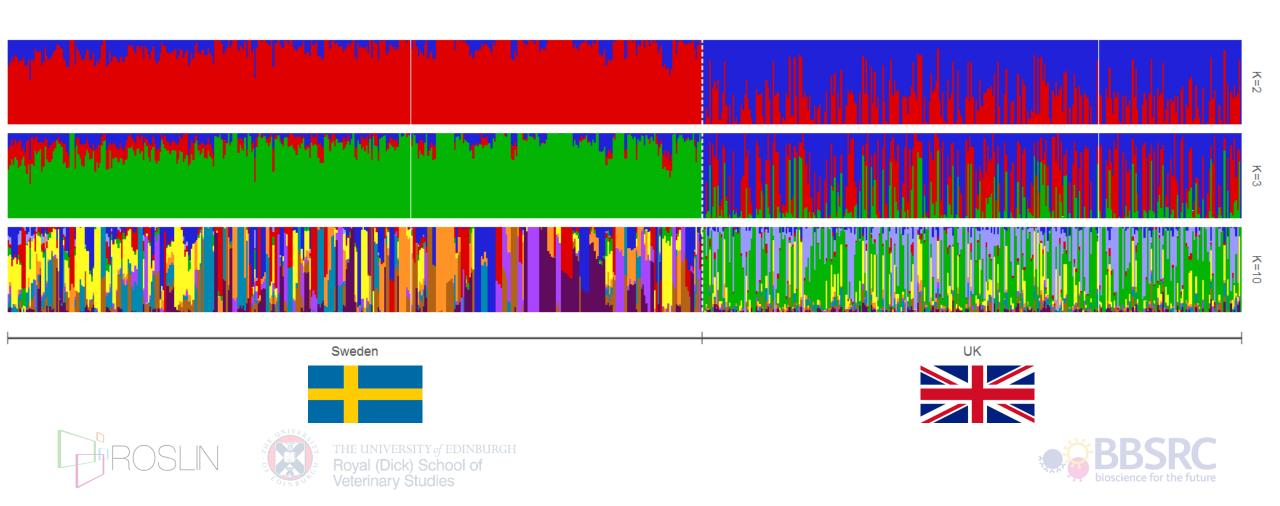






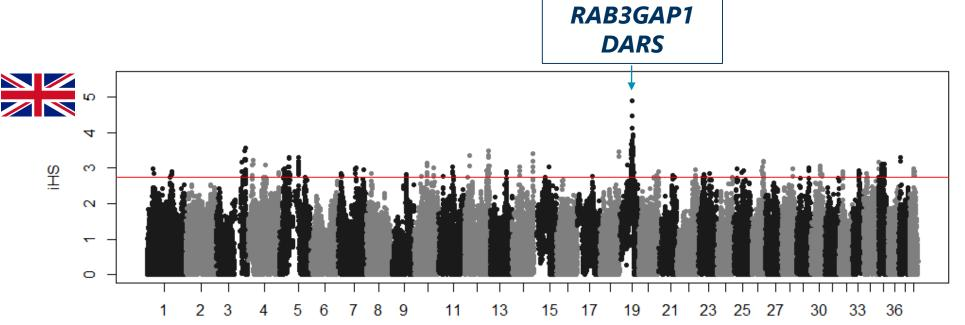
Genomic population structure







Within populations



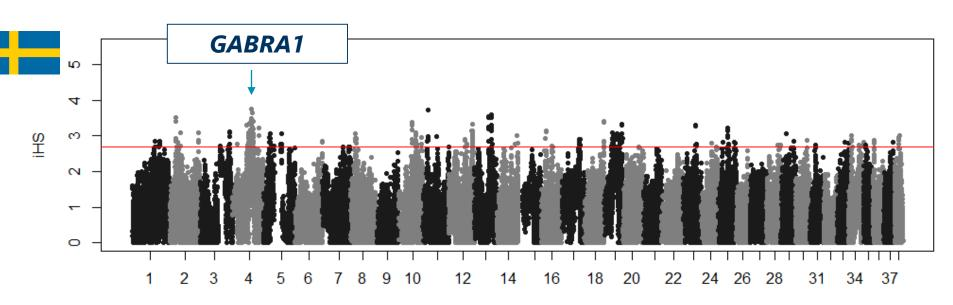
- Mutations in *RAB3GAP1* are associated with neurologic diseases in different dog breeds (Mhlanga-Mutangadura et al. 2016)
- Impaired attentional processing in DARS+/- mice (Froehlich et al. 2017)







Within populations



Chromosome

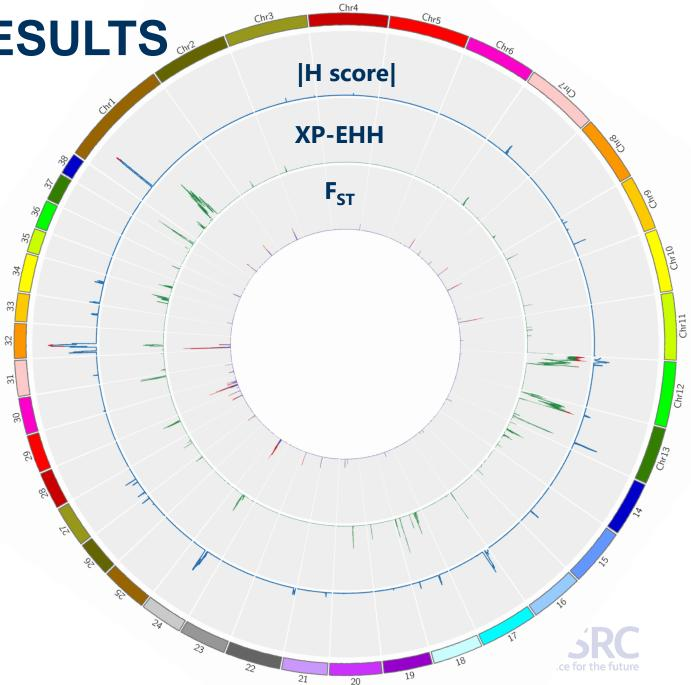
- GABRA1 is strong candidate gene for personality and anxiety across species
- Candidate gene for epilepsy in dogs (Ekenstedt et al. 2011)
- Differential expression in dogs after exposure to chronic stress (Luo et al. 2015)







Between populations





Between populations



D Full Access

The long and the short of it: evidence that *FGF5* is a major determinant of canine 'hair'-itability

D. J. E. Housley, P. J. Venta

OPEN CACCESS Freely available online

PLo

FGF5

BMP3

PRKG2

Open Access

CrossMarl

Variation of *BMP3* Contributes to Dog Breed Skull Diversity

Jeffrey J. Schoenebeck¹, Sarah A. Hutchinson², Alexandra Byers¹, Holly C. Beale¹, Blake Carrin Daniel L. Faden¹, Maud Rimbault¹, Brennan Decker¹, Jeffrey M. Kidd⁴, Raman Sood³, Adam R. John W. Fondon III⁶, Robert K. Wayne⁷, Carlos D. Bustamante⁴, Brian Ciruna^{2,8}, Elaine A. Ostrander⁻⁻

Original article



Microdeletion at chromosome 4q21 defines a new emerging syndrome with marked growth restriction, mental retardation and absent or severely delayed speech

C Bonnet,¹ J Andrieux,² M Béri-Dexheimer,¹ B Leheup B,^{1,3} O Boute,⁴ S Manouvrier,⁴ B Delobel,⁵ H Copin,⁶ A Receveur,⁶ M Mathieu,⁷ G Thiriez,⁸ C Le Caignec,⁹ A David,⁹ MC de Blois,¹⁰ V Malan,^{10,11} A Philippe,^{11,12} V Cormier-Daire,^{11,12} L Colleaux,¹² E Flori,¹³ H Dollfus,¹⁴ V Pelletier,¹⁴ C Thauvin-Robinet,¹⁵ A Masurel-Paulet,¹⁵ L Faivre,¹⁵ M Tardieu,¹⁶ N Bahi-Buisson,¹⁷ P Callier,¹⁸ F Mugneret,¹⁸ P Edery,¹⁹ P Jonveaux,¹ D Sanlaville¹⁹

RESEARCH ARTICLE

Genetic mapping of canine fear and aggression

|H score| **XP-EHH F**_{ST}

Chr11

Chr4

Isain Zapata¹, James A. Serpell² and Carlos E. Alvarez^{1,3,4*}

Between populations

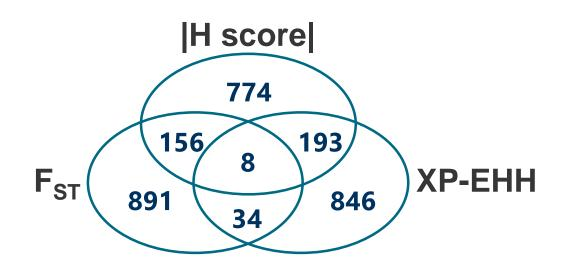
►GO analysis of the top 1% consensus SNPs (n= 391; 141 genes)

📣 Enrichr

Panther pathway	P-value
p53 pathway feedback loops 2	1.07E-02
TGF-beta signalling pathway	6.64E-02
B cell activation	9.63E-02
Oxidative stress response	1.01E-01
Parkinson disease	1.01E-01











Summary & conclusions



- Evidence for genetic variation of behavioural characteristics within dogs
- *Human-directed playfulness* shows potential for selection and might reflect the domestication history of the dog
- Identified candidate genes previously linked to psychological disorders or behaviours in other species highlight the dog as model animal
- Dog as promising resource to analyse behavioural selection





Thanks to...

Pam Wiener Enrique Sánchez-Molano Ricardo Pong-Wong Andrea Talenti

Marie Haskell

Erling Strandberg Per Arvelius Susanne Gustafsson Gabriela Bottani Claros



Owners of German Shepherd dogs participating in this study

UK Kennel Club

British Association for German Shepherd Dogs

German Shepherd Dog Breed Council of Great Britain





Haplotype analysis for multiple significant SNPs located in genes

• Candidate genes were previously linked to neurodevelopmental disorders (*TLK2*) and autism in humans (*LRRN3*, *DIAPH3*) and to aggressive behaviour in mice (*NRXN1*)

KCNAB1

KCNQ knock-out mice showed an increased sensitivity of mechanoreceptors in the skin (Schütze et al., 2016)

variation in *KCNAB1* (also encoding a potassium channel) could have a similar effect in dogs





